

"Inventor & World Leader in Food Processors"

R2Dice

Commercial Food Processor

The NEW R2DICE from Robot Coupe



Prepare 850 servings in 3 hours or less!

Vegetable prep attachment specially designed for quality, continuous feed **dicing**, **slicing**, **shredding**, **grating** and **julienne**. Accommodates 21 different processing plates and 3 different size dicing kits.

Bowl attachment designed for vertical cutting and mixing: mix, chop, purée, blend, mix and knead doughs.



- 3 quart "stock pot" shaped, cutter bowl with handle and "S" blade.
- Direct drive, fan-cooled 2
 H.P. motor.
- Attachments easily removed for cleaning.
- Continuous feed vegetable prep attachment with two deep feed openings.
- See-thru lid.
- Comes with 2 stainless steel processing plates as standard plus 10mm dicing kit.
- "On-off" & pulse switches.
- 3 year motor warranty.
- 1 year parts and labor warranty.

Robot Coupe U.S.A., Inc.

P.O. Box 16625 Jackson, MS 39236-6625 1-800-824-1646 • (601) 898-8411 FAX: (601) 898-9134 www.robotcoupeusa.com

e-mail: info@robotcoupeusa.com

SPECIFICATIONS ON REVERSE SIDE



"Inventor & World Leader in Food Processors"

R2Dice

Commercial Food Processor

Specifications

STANDARD MODEL: Includes motor base unit with "on-off" pulse switch, 3 quart cutter bowl with handle and stainless steel "S" blade, continuous feed unit with discharge plate, one medium 5/4" grating assembly, one 5/32" slicing plate and 10mm dicing kit.

ELECTRICAL: 120V, 60 cycle, 13 Amps.

MOTOR: 2 H.P., capacitor-type, fan-cooled, single phase, 1725 R.P.M.

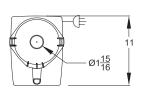
SWITCHING: "on-off" and pulse push type switch, that will not operate with bowl or cover

off.

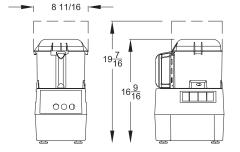
BOWL CAPACITY: 3 Quarts.

WEIGHT: 35 lbs. net, 37 lbs. approximate shipping weight.

OPTIONAL EQUIPMENT: 21 additional processing plates and 2 additional dicing kits. Free standing plate rack R255 holds 9 processing plates.



BOWL UNIT



PROCESSING PLATES:

Slicing Plates

R210 - 5/64" (2mm) **R211** - 5/32" (4mm) **R270** - 1/4" (6.5mm) **R291** - 1/32" (1mm)

R292 - 1/8" (3mm)

R293 - 3/16" (5mm) **Waved Slicing Plate**

R212 - 1/16" (1.5mm)

Grating Plates

R271 - 1/64" (0.5mm) Hard Cheese

R208 - ½16" (1.5mm) Fine **R209** - 564" (2mm) Medium

R281 - 5/32" (4mm) Medium Coarse

R280 - 1/4" (6.5mm) Coarse

R215 - 5/16" (8mm) Extra Coarse

Pulping Plates

R294 - 1/64" (.7mm) Pulping

R295 - 1/32" (1mm) Pulping

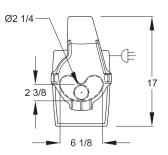
Julienne Plates

R213 - 1/4" (6.5mm) **R214** - 5/64" (2mm) **R288** - 5/32" (4mm)

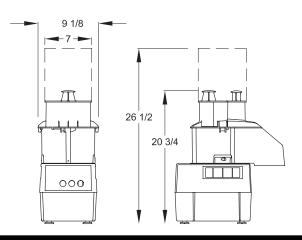
Dicing Kits

27264 - 8mm Dicing Kit 27265 - 10mm Dicing Kit 27266 - 12mm Dicing Kit

R296 - 5/64" × 5/32" (2×4mm) **R297** - 5/64" × 1/4" (2×6mm) **R298** - 5/16" × 5/16" (8×8mm)



CONTINUOUS **FEED UNIT**



Robot Coupe U.S.A., Inc.

P.O. Box 16625 Jackson, MS 39236-6625 1-800-824-1646 (601) 898-8411 FAX: (601) 898-9134

www.robotcoupeusa.com e-mail: info@robotcoupeusa.com **Distributed by:**